

Your Summer moments

Make the most of Summer is one of the most anticipated times of the year, and when it comes to your time on the water, every moment is precious. The speed of a ShoreStation Hydraulic lift means you can be in or out of the water in under a minute. Speed translates to grabbing the boat quicker in rough with ShoreStation. water, allowing you to stay out longer in less-than-ideal conditions. The bottom line is a fast lift enables you to use your boat more.









Find Your Fit

Whether your watercraft is a 35' deck boat, 15' bass boat, or a 900 lb PWC, ShoreStation provides a lift that properly fits the hull. With over 60+ years in the industry we've perfected the way our lifts cradle the watercrafts they carry.



BOAT LIFTS

Simple and swift, our lifts do the work for you. Never miss another day on the water, floating with the currents or reeling in the catch of the day.

Available in 1,200 lb. to 15,000 lb. capacity

See Pages 13-14



PONTOON LIFTS

Spend your moments relaxing with family and friends; hassle free, worry free. Designed for larger pontoons, our lifts offer greater support with three cradle options to choose from.

Available in 3,000 lb. to 10,000 lb. capacity

See Pages 15-16



PWC LIFTS

Our four lift styles offer unique benefits to accommodate your style of waterfront, allowing you fast access to the water. Available in 800 lb. to 1,500 lb. capacities, with your choice of dock-mount or free standing models for one or two machines.

See Pages 17-18

ShoreStation® At the forefront of shorefront since 1959 4

Simple and swift from launch to lift.

The ease of speed

Sure, a ShoreStation lift is one of the fastest on the market, but it's more than that. The unmatched speed, versatility and dependability translates to more time on the water. From the effortless centering of the load guides, to the reliable confidence of the boat stops, to the unmatched ease of the ShoreScreen, ShoreStation allows you to focus on the reason you came to the lake in the fist place ...to relax and enjoy.

SEE THE SHORESTATION ADVANTAGE



Revolution Series Canopy Cover —

Equipped with exceptional weather resistant fabric and breathable SunTex 80 woven mesh ends for maximum protection and durability, the Revolution Series Canopy is the most innovative canopy on the market.

Quickly Secures Boat

Made from the highest quality materials, our innovative hydraulic boat lift is one of the fastest and safest lifts on the market today. When you have a hydraulic lift, there's no need to worry about wind and waves getting in your way. This lift will give you confidence to safely land and secure your boat in less than ideal conditions.



Solar Battery Charging System

Never miss another moment on the water. Power your lift with clean, free solar power. Our speedy 20 watt charger features solar regulator drainage protection, saving your battery from permanent damage caused by overcharging.

From Covered to **Uncovered in Seconds**

We know how much your watercraft means to you and how you want to keep it in showroom condition. With our ShoreScreen Power Curtain there's no more hassling with traditional heavy boat covers and snaps. Protect your boat from damaging UV rays, and create a barrier against wind-blown debris, insects and birds to ensure your boat stays looking great, year after year.

Worry Free Landing

Bring your boat to a perfect position every time with ShoreStation's system of quality products. Our bow and motor stops help prevent you from overrunning the lift, while our Boat Guides allow for an easy entrance even in wind and waves.

Convenient Wireless Operation

ShoreStation has everything you need to create the custom waterfront of your dreams. Raise and lower your ShoreStation® Hydraulic Lift or ShoreScreen with this handy remote transmitter Two come standard with all powered lifts.

Our patented hydraulic boat lift design not only gives you the confidence to load or lower your boat in rough water, but the 'high and dry' design keeps key components above

the water. This translates to significantly less downtime, less maintenance and more summer fun time.

Maximum Protection

for Your Boat and Lift





Safe. Simple. Solar.

ShoreStation's solar-powered systems harness the sun's energy to power your boat lift, making your lift more cost-effective, efficient and maintenance-free.

CONVENIENCE & SAFETY - Skip the electricity - it's simple with solar. With ShoreStation's solar-powered system, you avoid the need for AC power on your dock, allowing you to focus on what's important - enjoying life's special moments.

PEACE OF MIND - Even during a power outage, our solar-powered DC system lifts remain fully functional ensuring there is always power to your lift. What's even better? Solar Powered DC systems last longer and perform better in marine environments.

EASE OF MAINTENANCE - With solar-powered lifts, gone are the days of hassling with battery maintenance. Simply plug it in, connect to battery, and you're ready! Solar power quickly charges the lift battery and then switches to maintenance mode to protect the battery from overcharging effectively preventing battery drain and maintaining peak power.

The panel can be left on the battery year round eliminating the need to remove it for winter storage.

SOLAR BATTERY CHARGING SYSTEM

Power the lift with clean, free solar power. The speedy 20 watt charger features a solar regulator to prevent battery drain and protect your battery from permanent damage caused by overcharging.







Performance Driven.

Choose from 3 styles to power your lift


Whether you're looking for one of the safest, most dependable lifts on the market like the ShoreStation Hydraulic, or the simplicity of our original manual drive lift, ShoreStation continues to elevate the industry standards.

FEATURES COMPARISON

	ShoreStation® Hydraulic	ShoreStation® Power Winch	ShoreStation® Manual Winch
Wireless Operation	Yes	Yes	No
Integrated Design	Yes	Yes	No
Fully enclosed protective cover	Yes	Yes	No
Adjustable Upper Limit	Standard	Standard	No
Back Wind Sensor	Not required	Standard	No
Emergency manual operation	No	Yes	Yes
Auto-Up Feature	Yes	No	No
Remote switch for optional lights	Yes (2)	Yes (2)	No



Mydraulic



swift, from launch than ideal conditions.

CAPACITY

o 15,000 lb.

HYDRAULIC LIFT SPECIFICATIONS

Our ShoreStation QUICKLY SECURES BOAT - When you have a Hydraulic Lift, **Hvdraulic Lift** there's no need to worry about wind and waves getting in design makes your way. This lift is the fastest on the market and will give boating simple and you confidence to safely land and secure your boat in less

to lift. Never miss MAXIMUM PROTECTION - With cables that are pulled another moment instead of wound, this system is designed to eliminate on the water, with cable fatigue issues and safeguard against critical failure. the fastest, most In addition, our hydraulics are pressure regulated, so they dependable lift stall before lifting potentially damaging loads, giving you available. peace of mind that your precious cargo is safe.

AVAILABLE LIFT * 4,000 lb. * 5,000 lb. 8'1" * 5,000 lb. LONG 8′ 1″ * 6,000 lb. 8′1″ * 6.000 lb. LONG 8′ 1″ * 7,000 lb. * 8.000 lb. 9'10" * 10,000 lb. 9'10"

CUSTOM BOAT SUPPORT *Exclusive UltraBunks OHeavy Duty wood-carpet bunks



HYDRAULIC POWER PACK

The corrosion free powder-painted aluminum box protects the hydraulic pump and battery from the elements. Featuring a hinged lid for easy access, it mounts securely on the lift tube or can be placed on the dock with optional hydraulic hose extension kits.

RELIABLE BY DESIGN - With so many variables in the marine environment, deliberate design is crucial. The "high and dry" construction of the hydraulic lift keeps vour essential hydraulic and electronic components above the water, minimizing their exposure to moisture and humidity. In addition, the solar-powered, DC operating system eliminates the need for an AC circuit on the dock, providing safety and superior performance on command. This is a lift you can rely on, day after day.



10' 11"

BEST WARRANTY ON THE MARKET!

All ShoreStation® Hydraulic and Power Winch boat lifts e backed by the best warranty in the industry. Our unique design significantly reduces cable stress and keeps your lift working properly for years to come.





Our ShoreStation Power Winch Lift is built on proven technology for years dependable use.



SIMPLE, INTEGRATED DESIGN - The time-tested ShoreStation winch has a direct drive motor that is integrated and enclosed reducing exposure to the outdoor environment. The rugged, galvanized steel winch frame reduces deflections and maintains alignment of internal components.

LIFT SYSTEM PROTECTION - Power winch systems feature a back-wind sensor and upper limit switch protecting the lift from damage. The adjustable upper limit switch stops the platform at any desired height for added protection.

RELIABLE DC POWER The solar-powered, DC operating system eliminates the need for an AC circuit on the dock, providing safety and superior performance on command.

_ ELEC	CTRIC	LIFT	SPE	CIFI	CAT	10	N

	AVAILABLE LIFT CAPACITY	INSIDE WIDTH	PLATFORM LENGTH	LIFT TRAVEL	**MINIMUM WATER DEPTH	**MAXIMUM WATER DEPTH
	* 2,000 lb.	100"	8′ 11″	4′	11"	7′7″
	* 3,000 lb.	108"/120"	8′ 11″	4′	11"	7′7″
	* 4,000 lb.	108"/120"	8' 11"	4'	11"	7′7″
1	CUSTOM BOAT	SUPPORT *E	xclusive Ult	raBunks		





Maybe it's childhood memories, the notorious click of the winch, the grip of the wheel. More than 50 years from its inception, we still offer what became the industry standard of what a boat lift should be.

TIME-TESTED SHORESTATION WINCH - Has earned the trust of thousands of boat owners with decades of proven history. It offers smoother lifting and dependability far superior to any ordinary winch. The Wheel Lock Mechanism safety feature is spring activated, preventing the platform from being raised too high.

DURABLE LOW MAINTENANCE CONSTRUCTION- Everything is designed for years of dependable service: aluminum construction, stainless steel cables, poly/aluminum UltraBunks, stainless steel/brass fasteners, and GAR-MAX pulley bearings. The bolt-together aluminum construction provides superior environmental endurance and eliminates the need for aluminum welds while adding to the strength and stability of the lift.

MANUAL LIFT SPECIFICATIONS

	AVAILABLE LIFT CAPACITY	INSIDE WIDTH	PLATFORM LENGTH	LIFT TRAVEL	**MINIMUM Water Depth	**MAXIMUM WATER DEPTH
ı	* 2,000 lb.	100"	8′ 11″	4′	11"	7′7″
ı	* 3,000 lb.	108"/120"	8′ 11″	4'	11"	7′7″
ı	* 4,000 lb.	108"/120"	8′ 11″	4'	11"	7′7″
CUSTOM BOAT SUPPORT *Exclusive UltraBunks						

** Minimum Water Depth: Add the draft of the boat to the minimum distance below to determine the minimum water depth required to float the boat. ShoreStation® At the forefront of shorefront since 1959 12 Maximum Water Depth: These depths assume the use of "Deep Water Legs" option and that the boat will be out of the water 24 inches when the platform is fully raised.

SHORESTATION BOAT LIFTS Summer Fun. Simplified. When it comes to your time on the water, Speed,

Safety, and Reliability aren't luxuries, they're necessities. ShoreStation Hydraulic Lifts are the fastest on the market, easy to operate, and dependable. Our thoughtful design makes your boating simple and swift, from launch to lift. When seconds count, turn to ShoreStation.





These bow stops simplify the landing process by allowing you to position your boat in the perfect position every time. Available in a variety of sizes to fit your boat.



SOLAR POWERED PERFORMANCE

Power the lift with clean, free solar power. The speedy 20 watt charger features a solar regulator to prevent battery drain and protect your battery from permanent damage caused by overcharging.

HYDRAULIC POWER PACK

The corrosion free powder-painted aluminum box protects the hydraulic pump and battery from the elements. Featuring a hinged lid for easy access, it mounts securely on the lift tube or can be placed on the dock with optional hydraulic hose extension kits.









directly on your lift.

Provides safe and easy access to your boat. The foot-friendly, sand-beige aluminum step mounts to drop side lift tube.

DOCKSIDE UP/DOWN OPERATION

Misplaced your remote? Use the convenient

up/down switch with key lock-out mounted

OPTIONAL LOAD GUIDES




Bring your boat to a stop in the perfect position every time. These motor stops will help prevent your boat from overrunning the lift. Available in a variety of sizes to fit your boat



Pivoting maintenance free aluminum/poly bunks are mounted on sturdy support channels to shoulder the load.







ShoreStation® At the forefront of shorefront since 1959 14



Simple Moments. Celebrated.

ShoreStation Pontoon Lifts have been updated to fit today's larger, heavier pontoons. In addition to the new sizes and better fit, these lifts have the same great quality as our standard line. Offering greater support with three cradle options to choose from. Available in 3,000 lb. to 10,000 lb. capacity vertical lifts.



SHORESTATION PONTOON LIFTS

SEE THE PONTOON LIFT IN ACTION



Quickly adjusts for various boat hulls and water depths with the NEW t-slot design. The durable aluminum core with non-marring UV stable poly sheath are sure to protect your boat while absorbing repeated shocks.



The corrosion free powder-painted aluminum box protects the hydraulic pump and battery from the elements. Featuring a hinged lid for easy access, it mounts securely on the lift tube or can be placed on the dock with optional hydraulic hose extension kits.



SSV50132LHS



LIFTS ARE AVAILABLE IN HYDRAULIC, POWER WINCH, AND MANUAL WINCH.

3 Safe Options to Land & Lift your Pontoon



PONTOON/TRITOON **DOUBLE BUNK OPTIONS**

Available with 2 or 3 tube supports that adjust to fit any pontoon. The premium poly-aluminum UltraBunks are often combined with under-deck post load guides to reduce lift width requirements.



The double UltraBunks and full length GlideRail load guides cradle and channel the outer "logs" perfectly every time. The unique kit is designed to work well on both tritoons and standard pontoons with tubes up to 29".



The 3-in-1 under-deck lift support with integrated motor stop and load guides is economical and maintenance free. The contoured poly-covered tubes both guide the pontoon into the lift and support it by simply lifting under the deck inside the outer tubes.





Your Memories. Crafted.

Designed to handle some of today's largest personal watercraft available, our PWC Lifts support crafts up to 1500 lbs. Built with convenience and safety in mind, four available storage options allow you to choose your lift storage location while saving you space. ShoreStation PWC Lifts get you on and off the water quickly and safely, allowing you more time to perfect your craft.



ULTRABUNKS

Pivoting maintenance free aluminum/poly bunks are mounted on sturdy support channels to shoulder the load.



Choose

Our vertical lift design can handle deeper water and your largest crafts up to 5'6" deep and 1500 lbs.

- Same great quality as our larger lifts with ShoreStation's time-tested vertical lift system and low maintenance aluminum construction
- Available in manual or electric
- Comes standard with 2 wireless remotes to raise & lower your lift
- "V" cradle design for shallow water operation
- Self-adjusting pivoting UltraBunks cradle watercraft's hull



This aluminum constructed cantilever style PWC lift can handle watercrafts up to 1,000 lb.

- 30" operator's wheel and brake winch provides safe, smooth operation
- Heavy-duty aluminum frame and posts for larger watercrafts
- Self-adjusting pivoting UltraBunks cradle watercraft's hull
- Also available with 4 legs for deeper water, electric drive winch, or optional canopy

This is no ordinary boat lift. The two-place Free-standing PWC lift has space for two 1,000 lb. machines.

- Independently operated lift platforms and operator's wheel with brake winches for smooth operation
- Self-adjusting pivoting UltraBunks cradle watercraft's hull
- Designed for years of dependable service with corrosion resistant aluminum construction, thermoplastic pulleys and stainless steel
- Also available with an optional canopy or electric drive winch

This Aluminum Dock Mount lift features a space saving footprint and convenient boarding access from the dock for up to 1,000 lb.

- Mounts to ShoreStation Classic Sectional Dock, ShoreBridge or most standard docks
- Geared brake winch with nylon strap and level-lift cable provide safe, unbinding up-down operation
- Optional electric drive winch
- UltraBunks provide solid support

From 4 **Different** Styles

A Revolution in Boat Protection.

Equipped with exceptional weather resistant fabric and breathable SunTex 80 woven mesh for maximum protection and durability, the Revolution Series Canopy and ShoreScreen are the most innovative lift cover system on the market. Our canopy's trussed side frame design allows for a clean, structured appearance with hidden routing for electrical wiring. Integrated seamlessly with the high-tech ShoreScreen, your boat or pontoon will have complete 360° protection from wind and rain.

SEE THE REVOLUTION SERIES CANOPY AND ORESCREEN IN ACTION



Eliminate the folding, lifting, and tugging with our 'Roll and Store' canopy design. Simply unroll, cover the frame, and lock into place with our patented locking system for a taut, fully secured canopy. There's no need to remove the canopy in the off season, simply roll it up and store it on the frame.

Premier Textured Cover

Our canopy cover features a vinyl-coated polyester fabric for long-lasting protection, durability, and weatherproofing. The waterproof textured matte finish provides the rich look of fabric with the unmatched durability of vinyl.

VINYL CANOPY COVER COLOR OPTIONS













Wireless ShoreScreen Operation

Two drive motors positioned on opposite corners roll all four screens simultaneously without complicated cables or pulleys.



The deep 20" rigid canopy frame and 7' ShoreScreen gives you complete protection from the elements with nearly 9' of vertical coverage. The trussed side frame provides strength and durability, along with the classic appearance ShoreStation canopies are known for.



Canopy Lighting Optional LED Flexible Strip

Canopy Light Kit contains two 60 inch, super bright, 12V light strips offering excellent visibility under the canopy for safety at night.

Fast, Trouble-free Operation

From covered to uncovered in seconds with ShoreScreen. Protect your boat from damaging UV rays, and create a barrier against wind-blown debris, insects and birds to ensure your boat stays in showroom condition. No more hassling with traditional heavy boat covers and snaps.

Sun-Control Screening with Microban

The black SunTex 80 woven mesh gives this system a subdued shadowy effect. It absorbs and dissipates up to 80% of the sun's heat while allowing air flow. The microban technology prevents mildew build-up when rolled up.

Legacy Series Canopy

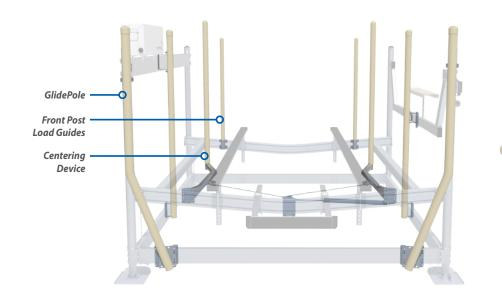
Protect your boat with a ShoreStation Legacy Series Canopy Cover. Our standard covers feature a vinyl-coated nylon fabric, superior construction with heat-welded seams. Available in a variety of sizes to fit most ShoreStation Lifts.



ShoreStation®

Land your boat with ease!

Guide your boat properly into positioning with boat load guides. Our fully adjustable, low maintenance, poly covered quides provide maximum protection for your boat and lift.



Boat Load Guides

Centering your craft in the lift and holding its position until the platform rises can be intimidating — especially in wind and waves. To help ease the stress of loading a vessel, we developed an extensive line of poly covered loading aides. **Centering Device –** These new guide posts self-adjust as the boat enters the *lift to keep the boat centered for trouble-free loading every time.*

waves. Mounts on the front cradle tube to provide full adjustability for a perfect fit.

GlidePole Post Load Guides – Many options to guide your boat where you need it. Mount them at the entrance or interior of your lift for maximum protection. **Front Post Load Guides** – Keeps the boat's bow centered when landing in high wind or

Horizontal Load Guides – The GlideRails unique extended flare design allows for easy entrance into your lift in wind and waves. Fully adjust horizontally and vertically for a perfect fit. Available in 3 lengths for lifts 2,000 lb. to 15,000 lb. (Not recommended for painted aluminum boats or boats with graphics on the hull.)

Available in sand beige.



Boat Stops


Bring your boat to a stop in the perfect position every time. These bow and motor stops will help prevent your boat from overrunning the lift.

Available in a variety of sizes to fit your boat.



Pile Mount and Boat House Lifts

From simple to sophisticated. Overhead to under-deck. The options are endless! This isn't your typical boat lift! Our unique above-the-water hydraulic design allows you to get creative so your shore-style complements your lifestyle. Install high for tidal fluctuation, deck level for a low profile look, or deck over the platform. Hang it from the ceiling, hide it in the roof or mount it under the deck. Visit ShoreStation.com to see customer lift examples!





Whether you are looking for a brand new dock system or want to put the finishing touches on your own custom waterfront, ShoreStation has you covered! Our Classic docks, as well as unique accessories, are safe, smart and easy to maintain. Learn about our exclusive dock advantages and find a style that fits your needs, by visiting **ShoreStation.com**













Discover more with ShoreStation...

It's not just the end product that makes a great brand. It's about having great people and the proper tools to support them. We take great pride in our team, partners, and customers worldwide.

Online Resources

Whether you are looking for product info and photos, specifications, testimonials, or dealer locations, ShoreStation.com has a solution to fit your needs. Visit our website today to discover the ShoreStation difference.

Join the Conversation!

Tag us in your ShoreStation waterfront photos on one of our social channels for a chance to win some ShoreStation gear!

#ShoreStation **f y** in **▶ @ 0**



ShoreStation Dealer Network

From the United States to Canada, our network of authorized dealers is readily available to help you build the ShoreStation system of your dreams!

Visit **ShoreStation.com** to find a dealer near you!



FIND YOUR LOCAL SHORESTATION DEALER TODAY!



